

HANDMADE BRITISH HARDWARE

Proud supporters of



The inner pages of this brochure have been printed on 100% recycled paper $\,$

"Ideas come from every walk of life, I feel both Christina and I now look at all sorts of things,

particularly nature and think 'that could make a lovely handle'."

Stephen Roberts





OUR STORY

Turnstyle Designs was established in 1992, at a time when door hardware was considered to be primarily functional and lacked any real innovation. Turnstyle Designs was created with a vision to shake up the market and introduce innovative design, processes, and new materials.

Founded by Steve and Christina Roberts, the company is still privately owned by the Roberts Family, with Steve and Christina's eldest son Oscar now running the business.

We are extremely proud of our long standing, dedicated crew of staff, manufacturing our products with a blend of craftsmanship and engineering to the very highest of standards and our sales and support team who pride themselves on offering outstanding service.

Over 30 years on, Turnstyle Designs is considered one of the foremost producers of hand crafted, design led, door hardware in the world, supplying some of the most prestigious and interesting building and superyacht projects in over 50 countries worldwide.

What once started out in a makeshift workshop at the end of the garden, has now become an award winning, renowned global business, operating out of a purpose-built factory and offices, in beautiful North Devon, England.











MEET THE MAKERS

We thrive on challenges, either producing our own new designs or responding to client requests, there is never a dull day in our R and D department. Working out how to incorporate new materials or processes that both look fantastic whilst also being fully functional and durable is one of our main strengths.

Be it casting new blends of composites, metal finishing techniques, intricate leather work or any other myriad of opportunities, we will find a solution and hone it until it is perfected.







From the original designs of Steve, Christina and Oscar Roberts to our engineering design department who test, research, and fine tune. We ensure sustainability is engineered into all our products from the outset.

Our teams of leather workers, metal finishers, engineers, assemblers, pickers and packers all work closely together to ensure every product is checked at each stage of production, ensuring that our final QA has very little to do.





Guaranteed Quality

Every handle passes through at least eight pairs of hands before its final quality inspection. However, if by any chance you do have a problem or find fault with one of our handles, we have a no quibble returns policy. We don't put a limit on our guarantee, if the handle has been cleaned and used as instructed and it fails, we will repair or replace it.

Find us on social media to learn more about our manufacturing, products and processes.













LONDON SHOWROOM

Our flagship showroom in the prestigious Design Centre, Chelsea Harbour houses the most comprehensive display of Turnstyle products in the world. Home to over 24 purpose-built displays showing an array of different finishes, materials and designs.

Our dedicated and knowledgeable sales team are always on hand to assist with your specification questions, including the ability to build a real sample in the showroom, allowing you to see exactly what your final design will look like. For in depth technical queries, we can even video call in a specialist from our factory and head office to assist you further.







Find our London showroom at Unit 115, First Floor, Design Centre East, Chelsea Harbour, London, SW10 0XF

+44 (0) 1271 325 325 | sales@turnstyledesigns.com

RESPONSIBILITY Turnstyle has always strived to be a responsible business. From the materials and processes we use, to how we deal with waste and reducing our carbon footprint. We continually push to improve how we operate as a manufacturer and a business. "There's not a person in the world who hasn't felt the impacts of climate change. It affects all of us and businesses have the most control over what happens next. It is our responsibility, regardless of size, to do everything within our power to ensure we are building a future, not destroying one. ?? Oscar Roberts, MD Turnstyle Designs Based in the heart of the UNESCO North Devon Biosphere we are fortunate enough to live in one of the world's most beautiful places, a clear reminder to us how important it is for all of us to live and work responsibly.

Manufacturing

We manufacture everything in the UK keeping our transport impact as low as possible. We only use vegetable tanned Italian bridal leather, sourced from European farms.

Our trademark Amalfine™ material is also made up of a composite blend, which includes byproducts such as marble dust. This is currently mixed with 20% petro chemical resins, we are working to develop and use a Bio resin in the near future. Best of all we make our handles to last, strongly believing that if you buy well, there is only a need to buy once.

All new product design considers materials and energy use as a primary driver. We are introducing innovative green materials and trying to move away from damaging processes and materials such as hexavalent chrome plating.



We operate from a highly insulated, energy efficient factory and offices. We use our own solar PV derived energy to run air source heating in the offices, direct infrared in the factory and utilise low energy LED lighting throughout. We recycle everything where possible, including canteen waste, and have a zero to landfill policy. Our new factory will be built to the highest sustainability standards cementing Turnstyle's responsible future.

Packaging



All our cardboard is made from recycled paper, printed with water based inks. We have removed 99% of single use plastics from our packaging and replaced them with fast and completely biodegradable alternatives. We have a zero to landfill waste policy with virtually everything we use being recycled.

Circular Economy



We hate waste and we would always rather repair and reuse than replace, which is why we have a process set up to assess any damage and either send out a repair kit, or have the product returned to the factory for repair. If it is beyond commercial repair, we will break it down and recycle it. We are also setting up a new system to take back our old, unwanted handles, to either repair and re-sell (proceeds going to charity), or break down into reusable components.

Transportation (



We are working hard with all our staff to cut down air-travel, and endeavour to replace as many face to face meetings as we can with online sales and training sessions. Company cars are now fully electric, with EV chargers at the factory.

Our 'Bike to Work' incentive scheme pays staff to walk or cycle to work, offering team members the opportunity to reduce their carbon emissions, while also keeping fit.

Carbon Offsetting



We know that this is not the answer and only used as a temporary contribution to our carbon footprint, never the less we measure every part of our carbon output and then treble the cost, to donate to some great carbon sequestration schemes.

Supporting the Fight

As proud members of '1% for the planet', we donate 1.5% of our annual turnover to environmental causes and organisations and a further 0.5% to mental health charities.

See our website for full details and links to the charities we support. www.turnstyledesigns.com



VOLUNTEERING

As part of our continued efforts to be a responsible manufacturer, we support many charities and their projects around the beautiful North Devon area. Part of this support is offering opportunities to our staff members to join charity volunteering projects and educational visits.

Yeo Valley Community Woodland: Tree planting

Based in the heart of North Devon, the Yeo Valley Community Woodland is a testament to one of the many community-driven, environmental projects based in the Southwest. On a fresh January morning, five members of the Turnstyle team wrapped up and joined Richard Irvine, a local teacher in outdoor learning and experiences, volunteering to help with the expansion of this area and plant new tree saplings.



Kenwith Valley Nature Reserve: Preservation project

Alongside a group of eager volunteers, two Turnstyle staff members joined the Torridge District Council at Kenwith Valley Nature Reserve to carry out important environmental preservation work. The team helped clear and reclaim an area dominated by overgrown scrub and woodland, to allow light in and rejuvenate the canopy floor, promoting plant growth and creating a better habitat for wildlife.





Northam Burrows: Fence building

Known for its coastal landscape, Northam Burrows
Country Park is a popular destination for both locals and visitors. Three members from the Turnstyle team recently lent their support, alongside other volunteers, for a day dedicated to fence building and restoration. This area of natural beauty requires annual maintenance to ensure the protection of the dunes, wildlife and plant life from rising tides and erosion.





To find out more about these projects and our staff volunteering efforts, visit the Blog page on our webite.



THE HIGHEST QUALITY MATERIALS

Brass

Using brass as the base material enables Turnstyle Designs to offer a wide range of beautifully robust plated finishes. Turnstyle Designs also have a number of hand produced 'living finishes' that will develop their own unique character as they age. The majority of parts are machined, but we also use extrusions, forging and die casting in our processes.

Amalfine™

Perfected over the last three decades, Amalfine™ is a proprietary composite, unique to Turnstyle Designs. Warm to the touch and incredibly detailed, each Amalfine™ finish runs throughout the grip making them extremely durable and maintenance free. Hand cast with metal cores, each component is put through a labour intensive three stage process, including hours of finishing to produce a deep, lustrous finish.

Leather

More than 20 years ago, Turnstyle Designs were the first door hardware company to start using leather on their handles and have perfected the art of applying and hand stitching leather door and cabinet hardware. By using a bonding technique and glue that surpasses anything else on the market, we ensure our products longevity and durability. We work with only the finest full grain, vegetable tanned bridle leather to produce an exquisite end product. All our leather comes from a long established Italian tannery using only certified European hides and tanned using historic, natural tanning processes. Faux leather options for flush fitted hardware are also available in a choice of colours. These are exact colour matches to the genuine leather versions and a great solution for any hardware that may be damaged by finger nails when in use.

We also offer custom alternatives made from imitation or faux leather, please contact our sales team for further details.

+44 (0) 1271 325 325 | sales@turnstyledesigns.com

FINISHES FINISHES

Living finishes

Living finishes are designed to change with time and use. Brass components are polished and then treated in a number of different ways to change the surface, either by accelerated ageing as with the Vintage and Burnished finishes or brushing as with our Satin


All living finishes are finished with a highly durable wax, which will wear according to use, we do not use lacquer, to avoid uneven blotchy wear. Brass living finishes can be used outdoors, but will be subject to the specific atmosphere of the location and change accordingly.

Brass Living



Polished Brass (PU)

Solid brass, expertly polished to a high sheen, pure and simple with nothing added to allow the natural aging process or keep it polished with any good brass cleaning products. LV-EXT



Vintage Patina (VP)

Hand polished brass base, matt treatment before patinated to a rich dark brown, lightly distressed for nighlights. Finished with a durable wax coating. LV-EXT



Fine Antique Brass (FA)

Hand polished brass, lightly patinated and brushed to highlight and contrast. Finished with a durable wax coating. LV-EXT



Satin Brass (TW)

Hand polished , then wire brushed for a golden finish. Wax coated. This finish will darken with age unless kept polished. LV-INT



Vintage Nickel (VN)

Nickel plated brass, skilfully patinated by our team of craftsmen, followed by hand distressing and wax polishina. LV-INT

Brass Plated



Bright Chrome (BC)

Sometimes referred to as Polished Chrome, solid brass base, highly polished, nickel base coat with a durable chrome top coat. Easy to maintain and our most durable finish. PL-EXT



Polished Nickel (PN)

Solid brass base, finished with our beautifully subtle nickel plating, silver with hints of yellow. Superb in contemporary or traditional interiors. Clean with any quality nickel polish. PL-INT



Satin Nickel (SN)

Still our most popular plated finish, solid brass with a fantastic, flat satin nickel plating, no brushwork. A superbly versatile finish that will stand the test of time. PL-INT



Matt Black Chrome (CB)

Our latest addition to our plated finishes, a four step process developed by our highly skilled team of finishers, this is a completely matt black plated finish. Highly durable and practical for interior or exterior use. PL-EXT

Hammered Living



Polished Brass (PU)

Solid brass, expertly polished, then hammered and polished a second time to a high sheen, with subtle light refraction. Either allow the natural aging process or keep it polished with any good brass cleaning products. LV-EXT



Burnished Brass (BH)

For our hammered finishes we use a more gentle technique to patinate, each piece is hand burnished to break the surface before being patinated, then subtly distressed, hand polished and waxed to give a luxurious antique finish, highlighting every hammer blow perfectly. LV- EXT



Burnished Nickel (NH)

Polished solid brass, individually hammered, then nickel plated before being hand burnished, patinated and distressed to be finished with a wax finish. Eight pairs of hands before assembly, QA and packing. LV-INT

Hammered Plated



Bright Chrome (BC)

Solid brass hand polished then individually hammered, before plated with a crisp and bright chrome plating

Highly reflective hammer blow texture that is easy to maintain and our most durable finish. PL-EXT



Polished Nickel (PN)

As with Chrome, solid brass , polished, hammered and re polished before being finished with our beautifully subtle nickel plating. Superb in contemporary or traditional interiors. Clean with any quality nickel polish. PL- INT



Satin Nickel (SN)

Solid brass, polished, individually hammered a thousand times, and finished with a fantastic, flat satin nickel plating, no brushwork. A superbly versatile finish that will stand the test of time PL-INT

Amalfine™

Warm to the touch, tactile and incredibly detailed, our Amalfine™ finishes are also extremely durable and maintenance free. Each design and pattern translates differently according to the finish, see our website to view all designs in all finishes. Please note Amalfine™ designs are recommended for interior use only.

Amalfine™



Cocoa (CO)

Dyed marble composite, plain designs reminiscent of mid century Bakelite.

Dyed marble mixed with real bronze, highly

polished to bring out the bronze highlights, a

rich black that will go well in any interior.

Heavily loaded cold cast bronze, highly

polished and waxed to produce a rich dark

Black Bronze (BB)

Silver Bronze (SB)

Amalfine™



Alupewt (AP)

A secret blend of composite metals, polished and dyed to bring out the highlights in the more detailed designs



Sand (SA)

Only available with specific designs such as Shagreen, Labyrinth, and Hickory. Dyed marble, with a dark stain to produce a highly unique finish.



Bone (BN)

Bone is made from 80% marble, very life like with variations between batches. Only applicable to non textured designs.

Leather



Tan (TA)

nolden finish

Light, luxurious leather, edged with a soft, natural thread.




Chestnut (CN)

A glorious, reddy, nutty brown, full of life and finished with a natural thread.



Chocolate (CT)

A rich dark brown, our most popular colour, finished with a dark brown



Slate (GC)

A mid tone grey, growing in popularity, great with our silver plated finishes and edged with a silver grey thread.



Black (BL)

A beautiful, subtle sheen, classic leather, finished with a black thread.



White (BW)

White leather, white thread, white edging for a clean and contemporary

Woven Leather



Tobacco (TC)

A reddish brown mix of woven strands to produce our best selling classic.



Flint Grey (FG)

A beautiful mid grey with a subtle dark smoked undertone.



Whisky (WK)

A light tan mix with dark edging.



Raven Black (RV)

Like the bird, a beautiful reflective black sheen, that comes alive as light catches it.

Leather like all natural materials will change with age, according to the situation, exposure to sunlight and usage (or lack of). The more you use it, the better it looks, the oils from your hands feed the leather and create a unique patina. Leather handles should only be used internally. Please see our leather care instructions for maintenance and cleaning.

Vegetable tanning is an art rather than a science, please allow for slight variations in colour from batch to batch, this is all part of the charm of using such a beautiful and natural material.


19











INDIVIDUALLY CRAFTED

Solid brass, hand polished, then carefully and skilfully hammered blow by blow, meaning that every one of our hammered creations are totally unique. Different hammers are used for different shapes, depending on the requirement, flat or rounded, small or large. We have also patinated our hammered finishes differently to help accentuate the pattern and bring out the highlights.


Fully hammered or part hammered, we believe our hammering is the best on the market. Bright plated or subtly antiqued, our range of hammered handles will add a truly luxurious element to any interior.



PLINTH SOLID HAMMERED

The Plinth range was designed to evoke bold, monolithic shapes. The strong Plinth body encases a hand hammered brass barrel bar, creating a beautiful juxtaposition of textures and shadows.

Shown here in Burnished Nickel.





SQUARE HAMMERED

Precision engineered and beautifully hand finished, our collection of square hammered hardware comes in all our hammered finishes.

Shown here in Burnished Nickel.



HS1526



HS1022




HS5004




HS2154



HS2233









Shown here HS2154 in Burnished Brass (Left), Burnished Nickel (Right)

Photo (Left) courtesy of Panoramic Properties, www.panoramic-properties.com

BARREL

HAMMERED

Individually hammered barrel grips set on a simple, contemporary barrel body, a great multi-functioning design. Available fully or part hammered, giving two distinctly different effects. Vintage finishes are hand burnished to bring out the very best of its detail.

Shown here in Burnished Nickel



HS1333



HS2037



BH3088





HS2017







PH7722



PH8100









PIPE SOLID HAMMERED

The Pipe shape was created to compliment the oversized and bold door lever designs of the Bonneville and Norton, inspired by the Great British Motorbikes of the 1950's. This industrial style design, with its decorative collars, is a perfect accompliment to any interior design project. Our Goose Neck furniture handles compliment the Pipe range perfectly.

Shown in Burnished Nickel.






TUBE HAMMERED

Beautifully hand made and finished to create transitional designs suitable for any interior setting.

Shown in Burnished Nickel.













HIGH QUALITY

We use a host of manufacturing processes to produce the very best result for each design and product. These include CNC machining, turning, milling, forging, and extrusion. All carried out by highly skilled precision engineers, ready to go to our finishing department.

We use only the best quality solid brass for all of our production metal work as this is the only material that will allow us to produce such a broad pallet of plated and patinated finishes. We currently produce four core plated finishes and seven hand patinated "living" finishes as well as many other custom finishes.







42

PLINTH SOLID

Drawing inspiration from powerful, brutalist architecture such as the work of architect Denys Lasdun and The Beinecke Rare Book Library at Yale University. The Plinth range was designed to evoke strong monolithic shapes.

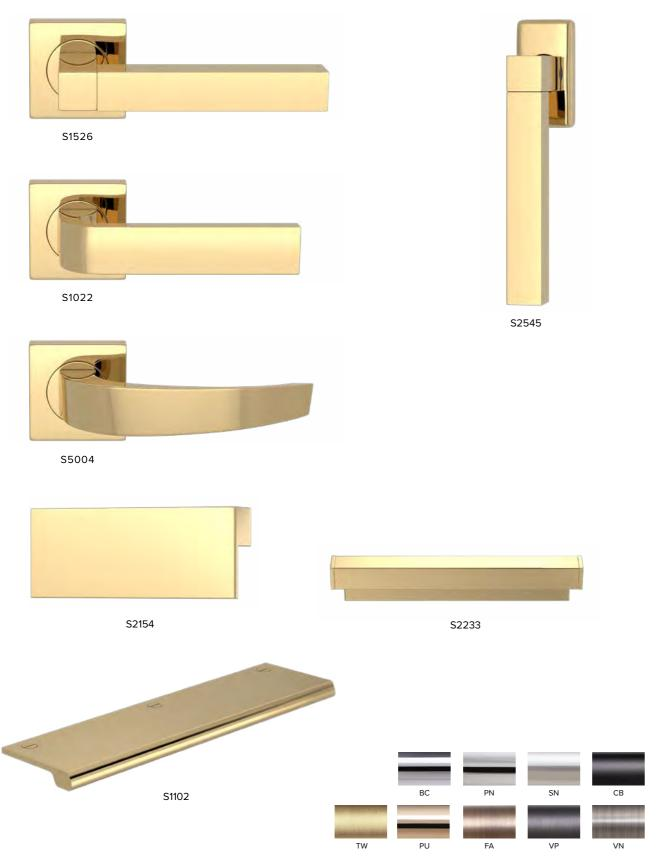






SQUARE SOLID

Precision engineered and beautifully hand finished, our collection of square solid brass hardware comes in all our signature solid brass finishes as well as many custom options.





BARREL SOLID

One of our largest collections and most popular designs, machined from solid brass the Barrel is a modern classic, simple, functional and timeless.



S1333



S2037




BS3088












PIPE SOLID

The Pipe shape was created to compliment the oversized and bold door lever designs of the Bonneville and Norton, inspired by the Great British Motorbikes of the 1950's. This industrial style design, with its decorative collars, is a perfect accompliment to any interior design project.






FLUSH PULLS

Our Flush hardware range comes in both our signature Solid brass and Leather finishes as well as Faux leather options. With a turn & release set or pull only versions available, we have kept the designs simple and timeless.







TUBE SOLID

A classic and traditional design with unique additions, available on our Goose Neck or Combination body, our Tube Solid collection creates soft edges and curved lines in any interior space. The Tube is also available on our smaller more refined Classic rose for a more traditional interior.





FLUTE SOLID

An elegant, classic design, machined from solid brass and set on either our Goose Neck or Combination body and best paired with our small face fix Classic rose, Scallop or 52mm Round roses. A great transitional design that will work in more traditional or contemporary settings.






COMPLEMENTARY HARDWARE


We produce a comprehensive selection of Escutcheons, Turn and Release sets, Locks, Latches and Hinges as well as many other products to fully complete your projects. A small selection are shown here, please see our website for the full range. Our quality solid brass hardware comes in all our signature finishes to match all our rose profiles, sizes, and combinations.

Shown in Satin Nickel.













HOW IT'S MADE

First developed in 1992, Amalfine™ is a Turnstyle trademarked material, unique to Turnstyle Designs that has been fine-tuned and perfected over the years to represent over a third of our catalogue range as well as being used extensively in our custom production. Each of our core finishes are made up from a different recipe of materials, including marble, bronze, aluminium and a selection of dyes, making each of them a solid composite rather than a "finish".

Each grip design is hand-poured, in liquid form, into silicone rubber moulds that will pick up fingerprint detail, steel or brass cores are cast in for additional strength and function. The overall process is labour intensive and takes many hours to perfect, but the outcome is both durable, beautiful and extremely tactile. The detail of the process is a closely guarded secret, perfected by our skilled artisans and loved by our customers.





66

PLINTH

The Plinth range was designed to evoke strong monolithic shapes. Drawing inspiration from powerful, blocky architecture such as the work of architect Denys Lasdun and The Beinecke Rare Book Library at Yale University.

The strong, clean base the Plinth provides is the perfect frame for two new original Amalfine™ textures, Mosaic and Diamond.

RANGE

The Plinth is a new full range for Turnstyle, complete with door levers, pulls and cabinet handles. Available in hand stitched, Italian Bridle leather, solid and hand-hammered brass and two new Amalfine™ textures. With 240 potential finish combinations across all 5 designs, the Plinth is the perfect opportunity to make a statement.












Designed to give the feeling of ancient, tiled floors as a contrast to the modern, hard lined silhouette of the Plinth. Each master is handmade, embracing the imperfections as part of the design. This texture is also available in Turnstyle's unique Sand finish.




A bold contrasting texture that draws inspiration from modern architecture like the work of Juan Coll-Barreu.

68


$\mathbf{MOSAIC} \; - \; \mathbf{PLINTH} \; \; \mathbf{AMALFINE}^{\mathsf{TM}}$

Designed to emulate ancient tiled floors, this design beautifully contrasts with the sleek, modern hard lines of the Plinth. Exclusively for the Plinth range, the Mosaic is made from Turnstyle's trademark Amalfine™ material, perfectly highlighting the intricate detail of this grip pattern.

Shown here in Silver Bronze with Fine Antique Brass.








DIAMOND - PLINTH AMALFINETM

The Diamond is a bold and striking shape inspired by the work of Juan Coll-Barreu. This truly unique design is made from Turnstyle's trademark Amalfine™, available in over 36 different finish combinations.





SHAGREEN AMALFINE TM

One of our best selling designs and a sustainable alternative to real Shagreen (shark or ray skin). This beautifully textured, organic design is hand cast and finished picking up every detail of the original skin it was cast from.

Part of our extensive Shagreen family of products you can firmly complete any interior look with complementary hardware to match.

Shown in Silver Bronze with Fine Antique Brass.



P1019



DF2988



B1339





P1912





















Shown here P3016 (Left) and P2876 (Right) in Cocoa with Fine Antique Brass Photos courtesy of Lucia Vega Interiors, Sophie Standbury, AG Meridian Joinery

83

HICKORY AMALFINE™

The Hickory door lever was inspired by the North American hunting knives from the turn of the century, which are still used today, often referred to as "Old Hickory" from the wood that was used for the handles. An incredibly comfortable handle designed with subtle curves to the front and rear. Contemporary and inviting, available in five beautiful Amalfine™ grip finishes accompanied by our signature brass.





BAMBOO AMALFINETM

A timeless design inspired by one of natures most durable and versatile materials. Cast Amalfine™ grips in two simple shapes, Barrel or the tapered Tube, looks and feels just like real bamboo but made from our rich palette of Amalfine $^{\scriptscriptstyle{\text{\tiny{M}}}}$ composites.









FACETED AMALFINETM

A contemporary design with a nod to the retro. Cast from precision engineered brass masters, Faceted is extremely ergonomic and with a choice of four distinct door levers, a door knob, door t bars, as well as furniture options, there is a handle for every occasion.



P1440




DF3270




QA4500















LABYRINTH AMALFINETM



A collaboration with Winch Design, the Labyrinth was inspired by the natural world. The design is a mix of complex geometric and organic tones, mimicking the intricate patterns of brain coral, yet the final effect is reminiscent of a maze. This unique design is bold and strong with high visual impact.









Left: B9222 in Alupewt with Fine Antique Brass
Photo courtesy of Habitus Concept, www.habitusconcept.com
Left & Right: Maze and Coral inspiration
Bottom: Labyrinth furniture collection in Silver Bronze with Polished Nickel







WOVEN AMALFINE TM

An Amalfine™ version of our Woven leather, incredibly realistic and detailed. This design looks especially good in our Alupewt or Silver Bronze finish.



P2765





DF1175



B1407















ROUGH CUT AMALFINE™

An old favourite and featured in some of the best interiors in the world. Inspired by a rough hewn timber, this design has been tempered to create a beautiful rippled textured effect. Available with a choice of complementary hardware to match any chosen finish.









NORTON AMALFINETM

A large, bold design with a deeply grooved grip, creating a tactile feel, much like grabbing the handle of a motorbike from where the design and name was inspired. The design is set on our Pipe door lever body and comes in four different Amalfine™ finishes, as well as solid brass. Detailed with complimentary classically lined end caps and collars, this design is both bold and robust, making the perfect statement piece.

Shown in Silver Bronze with Fine Antique Brass.









Top: QA2020 in Black Bronze with Bright Chrome Left: Classic British motorbike, the Norton Right: QA3909 and P1189 in Black Bronze with Fine Antique Brass

10



WIRE AMALFINE TM

This industrial style design stands out for its coiled wire grip which is hand cast in Amalfine™. Inspired by a 1950s industrial lamp fitting that she came across in an antiques fair, Christina Roberts designed this to compliment the Industrial Chic trend in interiors that continues from year to year. The handles are ergonomic and work well in most contemporary spaces, both commercial and residential.



P2702



QA4222



B1355























FLUTE AMALFINETM

A simple, elegantly tapered grip, highlighted with a subtle decorative brass ring to co-ordinate with the body and rose. The natural taper of the lever, along with the ring, was also carried through into two cabinet knob designs which have been added to this range.





BARREL AMALFINE TM

The mainstay of the Turnstyle Designs design collection, Barrel is available in all our materials and all finishes. The smooth Barrel design truly highlights the unique elements of each Amalfine™ finish










B1202

















TUBE AMALFINETM

Elegant and traditional, our Tube design lends itself perfectly to either our scalloped or classic rose options and has a subtly tapered end. The sleek Amalfine $^{\text{\tiny M}}$ grips are also available in our Bone finish, which is kept only for our smoother styles.





















HAND STITCHED

Our leather is sustainably sourced and produced from some of the finest tanneries in the world, in Tuscany, Italy. We use only the very best full grained, vegetable tanned, drum dyed, bridle or saddle leather, certified sourced from European origins. Tanned with natural vegetable tannins that have been used throughout the ages, producing the most durable and beautiful leather available.

Our extensive range of leather handles are hand stitched by our team of highly skilled leather craftswomen.

Years of training is invested to produce the level of craftsmanship used to produce our leather hardware and between them they have over 30 years of experience. Have a look at our production videos on the website and social channels to learn more.

130




PLINTH LEATHER

The Barrel grip is wrapped in the highest quality Italian bridle leather and hand stitched in our North Devon factory. Choose from six signature leather grip finishes and nine metal options.

Shown here in Chestnut with Satin Nickel.

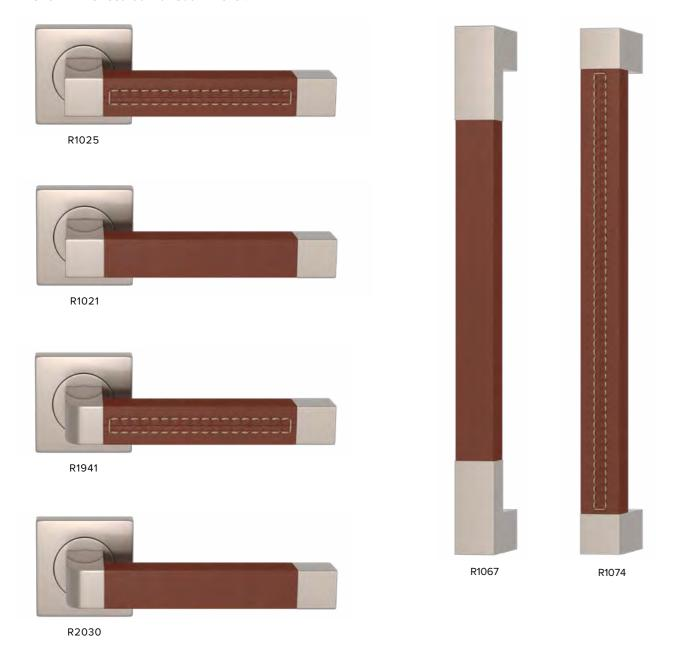






SQUARE LEATHER


Contemporary square profile with edges hand polished for a softer grip. Available both Stitch In or Stitch Out, hand stitched in our Devon factory. All our leather handles are made from the finest Italian leather, the vegetable dying process means the colour runs deep throughout and is not just a surface finish.

Shown in Chestnut with Satin Nickel.











BARREL LEATHER

STITCHED

Hand stitched leather is much like beautiful handwriting, each stitch is crafted with precision and care by our team of expert finishers. Our luxurious Italian leather allows for the perfect canvas, creating a masterful balance of texture and form.

Shown in Chestnut with Satin Nickel.



R1024




R3073




R1023

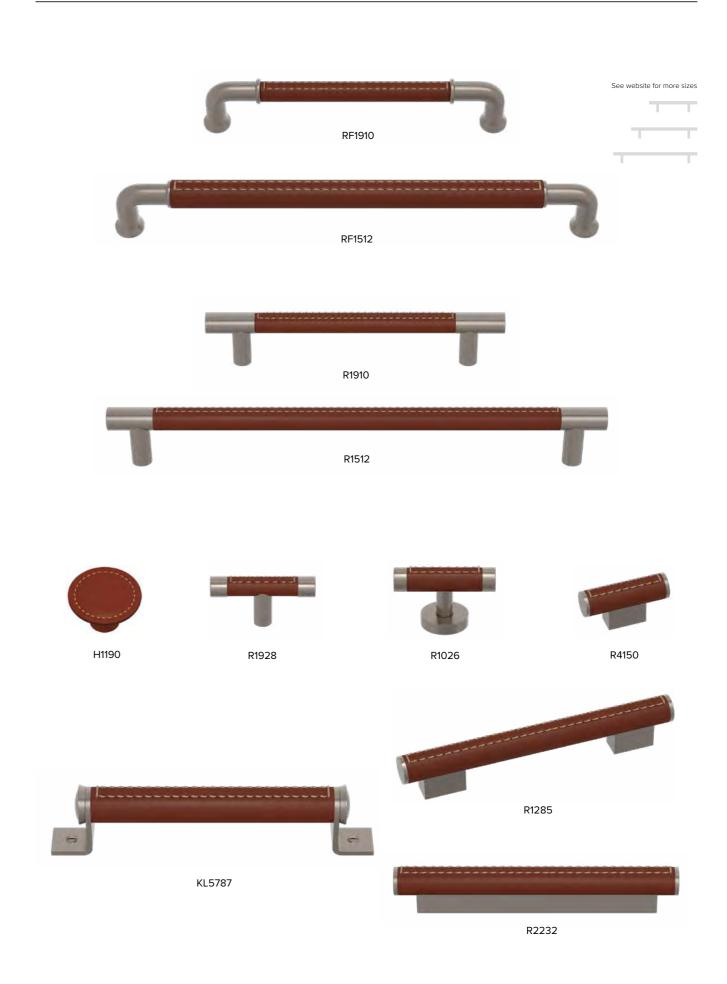













BARREL LEATHER

Available in either our Stitch In design, hand stitched by our team of excellent leather craftswomen, or precision bonded with a barely visable join is our Barrel Leather collection. Recessed into the brass, each design is clean and sleek creating an overall beautiful finish and look for any interior.


Shown in Chestnut with Satin Nickel.





Barrel Leather






WOVEN LEATHER

Seamless woven leather tubes, bonded to a metal core and capped with brass. Quality door hardware at its best.

Shown in Tobacco with Satin Nickel.





BONNEVILLE LEATHER

Designed by Christina Roberts, these large, bold designs were inspired by the classic British motorbikes of the 1950s. Using the same Pipe body and end caps, but with a smooth barrel grip, available in all of our leather options, as well as solid or hammered brass. Bonneville has an impressive 75 different finish and material combinations, allowing for customisation on a very personalised level.

Shown in Chestnut with Satin Nickel.






TUBE LEATHER

Perfectly finished slim Tube grips dressed with hand stitched, Italian bridle leather. Available in all our six signature leather finishes, in both Stitch In and Stitch Out designs, all our hardware is made to last and comes with a lifetime guarantee.

Shown in Chestnut with Satin Nickel.







LEATHER FLUSH PULLS

These stunning flush pulls are designed to sit flush into any sliding door, creating clean and finished lines throughout any interior space. A modern and popular choice for space saving, we have taken our sliding door hardware to the next level by using a faux leather inlay to prevent marking from fingernails. Our faux leather options come in exact matches to our real leather colours.

Shown in Attache Cognac with Satin Nickel.


















BESPOKE WORK

Turnstyle have always prided ourselves on our ability to say 'yes' to enquiries. We have a highly creative and technically capable in-house team of design engineers who enjoy rising to the challenge of complex briefs. As a result of this, the scope of products we manufacture often far exceeds what we show in our core range.

Custom work now accounts for 35% of our business.

Starting from initial concepts we will work with our clients to ensure that the products not only meet their design and performance expectations but are also delivered in budget. This can range from utilising existing engineering from within the core range and adapting it to suit the brief or a fully custom ground up design. We can develop CAD drawings, 3D prototypes through to fully operational samples as the process progresses. Our experience and capability to work with new and exciting materials is second to none.



MADE TO MEASURE

Our Made To Measure service was born from a growing need to provide bespoke sizing solutions for our clients. A natural extension of our core range.

We have a range of products available in custom lengths and these can be identified by our Made To Measure icon on the relevant products pages via our webiste.


As well as custom lengths we also have a range of Multi Grip options which is unique to Turnstyle Designs.

What is a Multi Grip?

Multi Grip is a term we use here at Turnstyle Designs to describe our larger multiple grip sectioned pull handles. These can be used for larger or more frequently used doors or entrance doors to create a more substantial grip and statement. At present all our recess Amalfine™, recess leather, solid and hammered brass pull handles are available as part of our Multi Grip range. Our current Multi Grip centre size options are 800mm, 1200mm and 1600mm.


To find out more, contact our sales team who will be happy to discuss any enquiries you may have.

+44 (0) 1271 325 325 | sales@turnstyledesigns.com









TAILOR MADE

Our Tailor Made service offers even more with complete custom options available to suit any interior.

Working with a myriad of materials, finishes and processes, our years of experience in design and production mean we are well equipped to solve most challenges thrown at us.


If you are not able to find something to suit your project in our brochures or via the Modify process, we will happily discuss developing and manufacturing your vision from start to finish. We have the capabilities and know-how to manufacture most types of hardware, however complex, and have been the manufacturer of choice for some of the most prestigious clients in the world, including several superyacht builders. We understand the demands put on door and cabinet hardware and will ensure that your design not only looks amazing, but it is also built to last and functions smoothly.

MODIFY

We offer modification and customisation options for clients, by using our existing stock components. This is a cost-effective way to enable a client to have a unique, bespoke design by modifying material, grips or finish and thereby benefiting from both price and delivery times.


Our customers are used to being able to put their own style into most products they buy, from cars and suits to furniture. We offer a completely bespoke service where you can either take one of our existing designs and customise it by size, finish or even casting, or if you still can't find something that suits, work with us to create something completely unique for you.

Our Modify service allows customers to take an existing product and specify exact custom lengths for cabinet D handles and door pulls, free issue their own leather or even stitch options. They can choose a specific metal finish – plated or patinated or have their own Amalfine™ grip design cast and finished. This service uses stock parts to manufacture custom pieces which help speed up delivery and cut down costs on bespoke hardware.










































WHERE TURNSTYLE

MEETS THE SEA

A significant amount of our business comes from the superyacht industry. We have been working with yacht designers and builders for over 25 years and we thoroughly understand the industry.



Owners of superyachts commission the best yacht designers in the world to create imaginative and incredible interiors. Our marine department takes care of their every need, more than often working to create a large range of custom hardware for each boat. From ensuring the designers vision is realised to solving the practical issues of what is a very demanding environment, our team delivers highly complex projects time after time. The amount of repeat business we enjoy in this industry is testament to our quality and service.

From beautifully engineered solid brass Lux Latches to profiled Fiddle Rails, we can produce the full range of marine hardware in virtually any material and finish, made in England to the very highest standards. The only limitation is your imagination.













"The start of new projects is always exciting, involving discussions about materials, textures, and the hardware's shape and form. Our goal is to listen carefully and understand the requirements to ensure we offer the best materials and designs that align with the overall vision.

Our core range alone features thousands of possible combinations. With multiple stages of customisation available, we typically have solutions to match any design, finish, or space. We provide increasingly refined latching mechanisms for sea-safe wardrobes, cabinets, and drawers, which can be integrated with various finish options for each project. This ensures the right functionality, fit, and finish.

Additionally, custom length and removable fiddle rails complete the package, ensuring a cohesive design intent." Alex Foster, Senior Sales Manager



1/2

LATCHING HANDLES

Used extensively in the marine industry and on many of the superyachts we supply, these are simple, ingenious ways of keeping cabinets shut and secure. They are a perfect way to keep cupboards shut, smarter than magnetic or friction catches and much longer lasting. See our dedicated brochure for further latching options.

Shown in a variety of designs in Satin Nickel, as well as Chestnut leather.






OUR PARTNERS

Turnstyle Designs are proud winners of The Queens Award for International Trade, the most prestigious business award in the UK, with over 75% of our products being exported to over 50 countries. We could only have achieved this with the support and hard work of our international partners and specialists.

We are privileged to work with a global network of the best door hardware specialist dealers and agents throughout the world. All of our dealers carry and display a comprehensive range of samples. Our partners are carefully vetted for suitability before receiving comprehensive Turnstyle product training to ensure they can deliver the service we expect and you deserve.



EXHIBITIONS

We exhibit in various countries around the world to test and introduce our new designs, meet our clients and demonstrate our quality. There is no better way to view such an extensive range of product than to physically see it.







Head Office

Turnstyle Designs

Baron Way

Roundswell Business Park

Barnstaple, EX313TB

England

+44(0) 1271 325 325 | sales@turnstyledesigns.com

US Office

+1 877 288 4642 | +1 401 297 0424

turn style designs.com







+44(0) 1271 325 325 | +1 877 288 4642 sales@turnstyledesigns.com

TURNSTYLEDESIGNS.COM