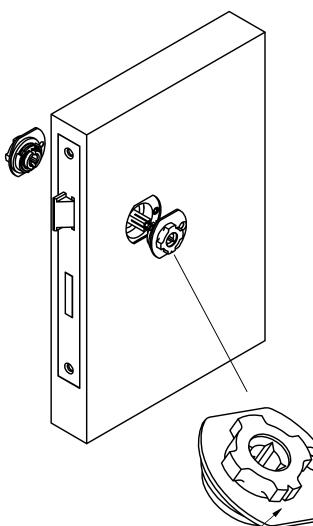


MOUNT THE MECHANISM



AT THE BOTTOM

8

**TIGHTEN THE SCREWS** 

we advise to use conical spacers to expand the spindle

2 different spacers are supplied standard, 3 mm and 4.5 mm





according doorthickness, different combination are proposed:

door thickness 38 - 45 mm spindle + 1 spacer 3 mm + screws

door thickness 40 - 45 mm spindle + 1 spacer 4.5 mm + screws door thickness 42 - 45 mm spindle + 1 spacer 4.5 mm + screws

door thickness 44 - 45 mm spindle + 1 spacer 3 mm + 1 spacer 4.5 + screws

(can be different according situation/tolerances)

pay attention that the screws do not protrude! Should not stick out!

Doc no.: MI 3201D001-2-3 P02 V01 EN.dwg

Drawn by: Christian Creation date: 30-7-2014

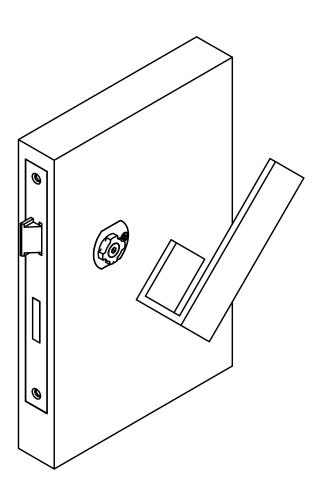
Formani Holland B.V. Amerikalaan 55 · 6199 AE Maastricht Airport · tel: +31 (0)43 308 90 00 · www.formani.nl · info@formani.nl

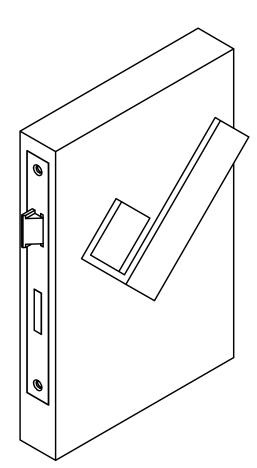
Part number:

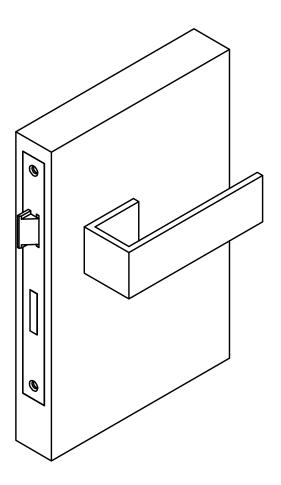
Format: Description:

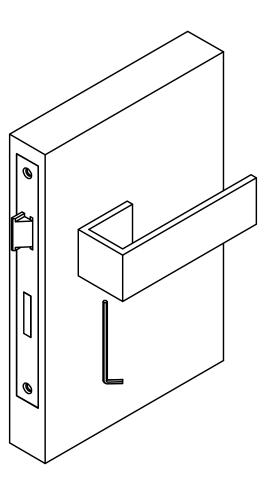
**A3** 

POSITION HANDLE ON 45° POSITION HANDLE ON MECHANISM/BAJONET TURN THE HANDLE ON THE MECHANISM/BAJONET LOCK WITH THE GRUB SCREW









FOR MANI®			Part number:		
				Description:	Format:
Doc no.: MI 3201D001-2-3 P03 V01 EN.dwg				Δ3	
Drawn by:	Christian	Creation date:	30-7-2014		, ()
Formani Holland B.V.: Amerikalaan 55 : 6199 AE Maastricht Airport : tel: +31 (0)43 308 90 00 : www.formani.nl : info@formani.nl					